# **IJARSCT**



International Journal of Advanced Research in Science, Communication and Technology (IJARSCT)

Volume 3, Issue 3, January 2023

# Effect of Biowaste of Onion Peel Extract on Jowar

J. Y. Jadhav<sup>1</sup> and S.S. Kamble<sup>2</sup>

Department of Botany<sup>1</sup> Department of Chemistry<sup>2</sup>

Sundarrao More Arts, Commerce and Science College, Poladpur, Raigad, Maharashtra, India saijayu20@gmail.com<sup>1</sup> and snehalskamble22@gmail.com<sup>2</sup>

**Abstract:** Onion peel waste generated daily as kitchen waste can be utilized as fertilizer. In present investigation effect of 1 % and their dilutions such as 3:1, 1:1 and 1:3 studied on jowar seeds. Results depicts stimulatory effect of 3:1 and 1:1dilutions on jowar seed germination and seedling growth while inhibitory effect of direct i.e. 1 percent extract and 1:3 dilution on seedling growth of jowar. Results conclude that 0.7 to 0.5 % onion peel extract can acts as liquid fertilizer. Still further study of onion peel extract required by using soil.

Keywords: Onion, Jowar, Seed Germination, Seedling Growth.

#### I. INTRODUCTION

Onion (*Allium cepa*) peels are rich in calcium, iron magnesium and copper (1), hence may act as fertilizer. It is also source of several phytonutrients like flavonoids, fructooligosaccharides, thiosulfates and other sulphur compounds (2,3). Onion bulb used in large scale in cooking and generate large quantity of waste of peel. These biowaste is wasted. These biowaste may be as solid or liquid fertilizer. Laboratory and field studies required to study is effect on crop seeds. Study will help to know its concentration, application method as fertilizer. So, in present study attempt have been made to study effect of onion peel extract on Jowar seed germination and seedling growth.

## II. MATERIAL AND METHOD

Biowaste of onion peels obtained from household used onions. About 1 gram fresh peel of onion were soaked overnight in 100 ml water. This filtered extract was preserved at 4°C and used as medium for seed germination studies. At the time of experiment filtrates were brought to room temperature and different concentrations (dilutions) like Direct, 3:1, 1:1 and 1:3 was prepared. For this Jowar seeds procured from crop seed shop. Seeds were thoroughly washed with water and used for experiment.

Petri dish lined with filter paper. Ten seeds of placedin petri dish. Seeds and filter paper were moistened with 5ml of each concentration of the extracts. For control, 5ml of tap was used. The experiment was done in two replicates at room temperature in dark. Germination of seeds was recorded after every 24 h intervals upto 96 h. Emergence of radical was considered as criterion for seed germination. After 96hrs, root length and shoot length of seedlings were measured. Average root and shoot lengths for each treatment were calculated. The data were statistically analysed.

## III. RESULTS AND DISCUSSION

Table 1 and Figure 1 depicts effect of onion peel extract on seed germination. Results indicate that stimulation of germination all dilutions except 1:3 dilution.

Effect of onion peel extract on seedlings shown in Table 2 and Figure 2. It is evident from the results that inhibitory effect of direct and 1:3 dilution on root, shoot length and Average total seedling length while stimulatory effect of 3:1 and 1:1 dilutions. Maximum stimulation of root, shoot and average seedling length found in 3:1 concentration.

Inhibition of seedings observed in case of direct extract may due to certain allelochemicals or bioactive compounds in the extract. On the hand 1:3 dilution showed inhibition of seedlingsdue to absence or very less content of minerals or bioactive compounds in extract. Inhibition effect may be due to disturbance in various physiological processes by interference of different allelochemicals or bioactive substances (2, 3,4). Inhibition of germination and seedlings growth is due to bioactive substances flavonoids, fructo-oligosaccharides, thiosulfates and other sulphur compounds (2,3,5,6)

DOI: 10.48175/IJARSCT-8130





## International Journal of Advanced Research in Science, Communication and Technology (IJARSCT)

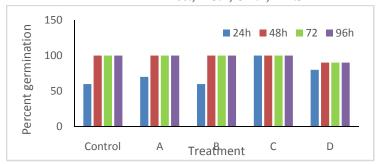
#### Volume 3, Issue 3, January 2023

etc.Patil et al. (2021) studied effect of onion and garlic biowaste on germination and growth of microgreens and used 1% onion peel extract (7). They reported stimulatory effect on microgreens and act as growth enhancer.

Table 1: Effect of Onion peel extract on Seed germination of Jowar

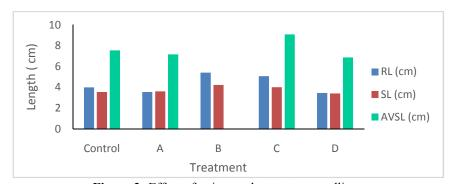
Treatment	Percent Germination after hours			
(Dilutions)	24	48	72	96
Control	60	100	100	100
A	70	100	100	100
В	60	100	100	100
С	100	100	100	100
D	80	90	90	90

A-Direct, B-3:1, C-1:1, D-1:3



**Figure 1:** Effect of onion peel extract on jowar seed germination **Table 2:** Effect of Onion peel extract on Jowar Seedlings

1			_
Treatment	RL (cm)	SL (cm)	AVSL (cm)
(Dilutions)			
Control	4.00 (±2.72)	3.55 (±2.08)	7.55(±4.64)
A	3.55 (±1.50)	3.62 (±1.97)	7.17(±3.34)
В	5.41 (±1.80)	4.23 (±2.20)	9.64(±3.68)
С	5.08 (±0.90)	4.02 (±1.57))	9.1 (± 1.45)
D	3.46 (±1.64)	3.42 (±1.79)	6.88(±3.44)



**Figure 2:** Effect of onion peel extract on seedlings *A-Direct, B-3:1, C-1:1, D-1:3* 


RL- Root length, SL- Shoot length, AVSL- Average total seedling length

# **IJARSCT**



#### International Journal of Advanced Research in Science, Communication and Technology (IJARSCT)

Volume 3, Issue 3, January 2023



Photograph showing effect of onion peel extract on Jowar seedlings

#### IV. CONCLUSION

Results in present study indicateless than 1 percent concentrations and 1:3 dilution of onion peel extract showed inhibitory effect on jowar seed germination and seedling growth. Stimulatory effect of Dilutions 3:1 and 1:1 observed on seed germination as well as seedling growth. Result reveals that 0.7 to 0.5 percent onion peel extract can act as liquid fertilizer. Further study of onion peel extract required by using soil. Higher concentration peel extracts inhibit seedlings growth due to presence of higher level of bioactive substances while inhibition due to lower dilution is due to less or absence of less concentrations of bioactive compounds.

#### REFERENCES

- [1]. Bhattacharjee S., Sultana, A., Sazzad, M.H., Islam, M. A., Ahtashom, M. M., Asaduzzaman (2013). Analysis of the proximate composition and energy values of two varieties of onion (*Allium cepa L.*) bulbs of different origin: A comparative study, *International Journal of Nutrition and Food Sciences*, 2(5), 246-253.
- [2]. Slimestad R. T., Fossen I,Vage M. (2007). Reviews Onions: a source of unique dietary flavonoids. *J Agriculture Food Chem.*, 55(25), 10067-80.
- [3]. Loredana L, Rosa C, Donatelaa A, Francesco R, Alessio C, Marisa Di M. Chemical Composition and Antioxidant properties of five white onion (Allium cepa L.) Landraces. J food quality, 2017;6873651:9
- [4]. Mominul IAKM, Sabina Y, Qasem JRS, Juraimi A, Md Parvez A. (2018). Allelopathy of medicinal plants: Current status and future prospects in weed management. *Agri Sci.*, 9, 89-160.
- [5]. Kumar D., Kumar N., Akamatsu K., Kusaka E., Harada H., I to T. (2010). Synthesis and biological evaluation of indolyl chalcones as antitumor agents. *Bioorg Med Chem* Let., 20,3916-9.
- [6]. Radwan M. A., Huda A. A., Sahar KMK. (2019) Effect of *Calotropis procera* L. plant extract on seeds germination and the growth of microorganisms. *Ann Agri Sci.*, 64,183
- [7]. Patil M., Jana, P. Murumkar, C (2021). Effect of onion and garlic biowaste on germination and growth of microgreens, *International Journal of Scientific Reports*, 7(6), 302-305.

DOI: 10.48175/IJARSCT-8130