

International Journal of Advanced Research in Science, Communication and Technology (IJARSCT)

Volume 2, Issue 5, June 2022

Diagnosis and Prediction of Fetal Abnormalities Using Machine Learning

Ms. Sethu¹, Bhuvaneswari S², Rajeswari V³, Vetri Kamali K⁴

Assistant Professor, Department of Computer Science and Engineering¹ Students, Department of Computer Science and Engineering^{2,3,4} Dhanalakshmi College of Engineering, Chennai, Tamil Nadu, India

Abstract: Normal fetal increase is a essential element of a healthful being pregnant and impacts the long-time period fitness of the offspring. However, defining normal and bizarre fetal increase has been a long-status venture in medical exercise and research. The authors evaluation numerous references and requirements which can be broadly used to assess fetal increase, and talk not unusual lplace pitfalls of modern definitions of bizarre fetal increase. Pros and cons of various stactics to customise fetal increase requirements are described. The authors similarly talk current advances toward an included definition for fetal increase restriction. Such a definition may include fetal length with the repute of placental fitness measured by maternal and fetal Doppler velocimetry and biomarkers, biophysical findings and genetics. Although the idea of an included definition seems promising, similarly improvement and checking out are required. An progressed definition of bizarre fetal increase have to gain each research and medical exercise..

Keywords: Pregnancy, Risk Management, Prognosis, Fetal Health, Machine Learning, Risk Predition, Medical Diagnosis.

I. INTRODUCTION

Normal fetal increase is a vital issue of a healthful pregnancy and affects the long-time period fitness of the offspring. Common adult illnesses including kind 2 diabetes and cardiovascular situations have been connected to bizarre fetal increase, in particular fetal increase restriction (FGR). However, the latter has now no longer been clearly defined. Therefore, an goal evaluation of ordinary and bizarre fetal increase has significant software in prenatal and neonatal care and outcome-primarily based totally research. The motive of this evaluate is to summarize literature at the definition of bizarre fetal increase that pass beyond easy fetal size.

Random woodland set of rules can use each for class and the regression sort of troubles. In this you're going to learn, how the random woodland set of rules works in system mastering for the class task. Random Forest is a famous system mastering set of rules that belongs to the supervised mastering technique. It may be used for each Classification and Regression troubles in ML. It is primarily based totally at the idea of ensemble mastering, that's a technique of combining more than one classifiers to remedy a complicated trouble and to enhance the overall performance of the model. A random woodland set of rules includes many selection bushes.

The 'woodland' generated via way of means of the random woodland set of rules is skilled via bagging or bootstrap aggregating. Bagging is an ensemble meta-set of rules that improves the accuracy of system mastering algorithms. As the call suggests, "Random Forest is a classifier that carries a range of selection bushes on numerous subsets of the given dataset and takes the common to enhance the predictive accuracy of that dataset." Instead of counting on one selection tree, the random woodland takes the prediction from every tree and primarily based totally on the bulk votes of predictions, and it predicts the very last output.

II. LITERATURE REVIEW

Evidence-primarily based totally country wide suggestions for the control of suspected fetal increase restriction: Lesley M McCowan, Francesc Figueras, Ngaire H Anderson/ 2018

The purpose of this evaluate is to: summarize regions of consensus and controversy among these days posted country wide pointers on small for gestational age or fetal increase restriction; spotlight any current proof that must be included **Copyright to IJARSCT**DOI: 10.48175/568

209

www.ijarsct.co.in



International Journal of Advanced Research in Science, Communication and Technology (IJARSCT)

Volume 2, Issue 5, June 2022

into currentpointers; and pick outdestinystudies priorities on this field.

Diagnosis and surveillance of late-onset fetal increase restrict FrancescFigueras ¹, Javier Caradeux ², Fatima Crispi ², ElisendaEixarch ², Anna Peguero ², Eduard Gratacos /2017

By consensus, overdue fetal boomlimit is that diagnosed >32 weeks. This situation is mildly related to a betterdanger of perinatal hypoxic activities and suboptimal neurodevelopment. Histologically, it's milescharacterisedwith the aid of using the presence of uteroplacental vascular lesions (specifically infarcts), even though the occurrence of such lesions is decrease than in preterm fetal boomlimit. Screening techniques for fetal boomlimitwant to become aware of small toddlersafter which differentiate amongindividuals who are healthfuland peoplewho're pathologically small. First- or second-trimester screening techniquesoffer detection charges for overdue smallness for gestational age <50% for 10% of fake positives. Compared to clinically indicated ultrasonographywithinside the 1/3 trimester, familiar screening triples the detection price of overdue smallness for gestational age.

Diagnosis and management of fetal growth restriction Juliana Gevaerd Martins ¹, Joseph R Biggio ¹, Alfred Abuhamad/ 2020

The reason of this Consult is to define an evidence-primarily based totally, standardized technique for the prenatal prognosis and control of fetal boomlimit. The guidelines of the Society for Maternal-Fetal Medicine are as follows: (1) we endorse that fetal boomlimit be described as an ultrasonographic expected fetal weight or stomach circumference beneath the tenth percentile for gestational age (GRADE 1B); (2) we endorseusing population-primarily based totally fetal boom references (along withHadlock) in figuring out fetal weight percentiles (GRADE 1B); (3) we endorse opposition tousing low-molecular-weight heparin for the only indication of prevention of recurrent fetal boomlimit (GRADE 1B); (4) we endorse that an in depth obstetrical ultrasound examination (contemporary procedural terminology code 76811) be finished with early-onset fetal boomlimit (<32 weeks of gestation) (GRADE 1B);

Growth charts and prediction of abnormal growth — what is known, what is not known and what is misunderstoodAnna Kajdy¹, Jan Modzelewski¹, Krzysztof Herman¹, Katarzyna Muzyka-Placzynska¹, Michal Rabijewski/ 2019

Assessment of fetal boom has ancriticalimpact on perinatal morbidity and mortality. To apprehend what device to pick outgreat for a given populace a simpleexpertiseof waysboom charts are advanced and used must be acquired. For this reason, this literature assessmentbecame performed.

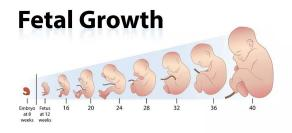


Figure 1. Growth Stages of a Fetal

III. ALGORITHMS USED

3.1 Random Forest Algorithm

- Random wooded area set of rules can use each for class and the regression type of problems. In this you're
 going to learn, how the random wooded area set of rules works in device gaining knowledge of for the class
 task
- A random wooded areaset of rules includes many choice trees. The 'wooded area' generated through the
 random wooded areaset of rules is educated via bagging or bootstrap aggregating. Bagging is an ensemble
 meta-set of rules that improves the accuracy of device gaining knowledge of algorithms.



International Journal of Advanced Research in Science, Communication and Technology (IJARSCT)

Volume 2, Issue 5, June 2022

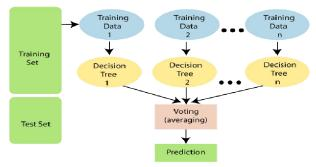


Figure 2: Structure of Random Forest Algorithm

3.2 KNN Algorithm

- K-Nearest Neighbour is one of thehandiest Machine Learning algorithms primarily based totally on Supervised Learning technique. K-NN set of rules assumes the similarity among the brand new case/facts and to be had instances and placed the brand new case into the class this is maximum much like the to be had categories. K-NN set of rules hops all of the to be had facts and classifies a brand new facts factor primarily based totally at the similarity.
- This manner whilst new facts seems then it may be effortlessly categorize dright into a properly suite class through the usage of K- NN set of rules. K-NN set of rules may be used for Regression in addition to for Classification however typically it's far used for the Classification problems.

3.3 Logistic Regression Algorithm

- Logistic regression is one of the maximum famous Machine Learning algorithms, which comes beneath neath the Supervised Learning technique. It is used for predicting the specific structured variable the use of a given set of unbiased variables. Logistic regression predicts the output of a specific structured variable. Therefore the final result sought to be a specific or discrete cost. It may be both Yes or No, zero or 1, proper or False, etc. however rather than giving the precise cost as zero and 1, it offers the probabilistic values which lie among zero and 1. Logistic Regression is a great deal much like the Linear Regression besides that how they may be used.
- Linear Regression is used for fixing Regression problems, whereas Logistic regression is used for fixing the class problems. In Logistic regression, rather than be coming a regression line, we match an "S" formed logistic feature, which predicts most values (zero or 1). The curve from the logistic feature shows the probability of something together with whether or not the cells are cancerous or now no longer, a mouse is overweight or now no longer primarily based totally on its weight, etc.

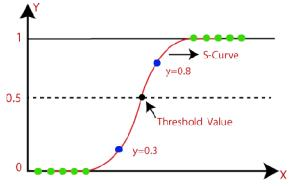


Figure 3: Logistic regression function



International Journal of Advanced Research in Science, Communication and Technology (IJARSCT)

Volume 2, Issue 5, June 2022

IV. SYSTEM ARCHITECTURE

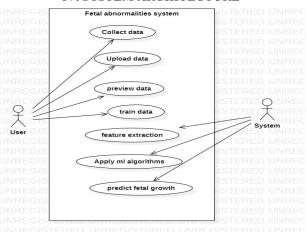


Figure 3: Architecture diagram

These guidelines represent a desirable standard for the collection of data on availability following immunization to allow for comparability of data, and are recommended as an addition to data collected for the specific study question and setting. The guidelines are not intended to guide the primary reporting of FGR to a surveillance system or study monitor. Investigators developing a data collection tool based on these data collection guidelines also need to refer to the criteria in the case definition, which are not repeated in these guidelines.

V. MULTIPLE DISEASES PREDICTION

5.1 COVID 19 DETECTOR

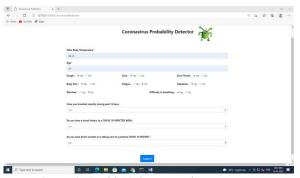


Figure 4: Covid 19 detector using symptoms

RESULT OF SAFER ZONE IN COVID 19





International Journal of Advanced Research in Science, Communication and Technology (IJARSCT)

Volume 2, Issue 5, June 2022

RESULT OF DANGER ZONE IN COVID 19



Figure 6: Result of danger zone in Covid 19

PNEUMONIA DETECTOR



Figure 7: Pneumonia detector using symptoms

RESULT OF PNEUMONIA DETECTOR



Figure 8: Result of pneumonia detector

CHRONIC KIDNEY DISEASE DETECTOR



Figure 9: Chronic Kidney disease detector DOI: 10.48175/568

Copyright to IJARSCT www.ijarsct.co.in



International Journal of Advanced Research in Science, Communication and Technology (IJARSCT)

Volume 2, Issue 5, June 2022

RESULT OF DANGER ZONE IN CHRONIC KIDNEY DISEASE



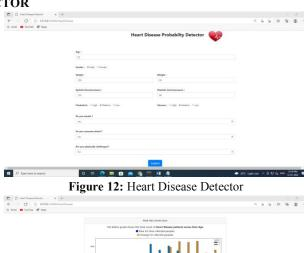
Figure 10: Danger Zone in Chronic kidney disease

RESULT OF SAFER ZONE IN CHRONIC KIDNEY DISEASE



Figure 11: Safer Zone in Chronic kidney disease

HEART DISEASE DETECTOR





International Journal of Advanced Research in Science, Communication and Technology (IJARSCT)

Volume 2, Issue 5, June 2022

RESULT OF SAFER ZONE IN HEART DISEASE DETECTOR

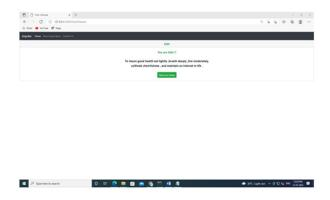


Figure 13: Safer zone in Heart disease

RESULT OF DANGER ZONE IN HEART DISEASE DETECTOR



Figure 14: Danger Zone in Heart disease

VI. CONCLUSION

Finally, after appearing all of the steps had to get the outcomes from instruction to preprocessing to feature engineering and subsequently appearing the models (SVM, random forest, logistic regression and naive bayes) the authors have concluded that the version which plays the pleasant out of a lot of these is the logistic regression version with 99.5 percentage accuracy.

VII. FUTURE SCOPE

- As There is lots of Opportunity of development on this primarily based Totally of this statics as present day
 actual Time statics may be gathered which may be used to check all of the special fashions which are present
 and to create a brand new Accuracy Primarly Based totally on this.
- Another Thing that may be carried out is to check the Version made through the Authors and Additionally Create a Assessment on the Brand New Statics this is There.
- The Statics Series could take a Long Term as a Result until Then More than one Instances the Statistics Need to be gathered from the Special Sources.

REFERENCES

- [1]. Ali Gholipour, EstroffJudyA, BarnewoltCarolE, Connolly SusanA, Warfield SimonK. Fetal brain volumetry through MRI volumetric reconstruction and segmentation. Int. J. Comput. Assist. Radiol. Surg. 2011;6(3):329–39.
- [2]. Anton-Rodriguez J. M, Peter Julyan, Ibrahim Djoukhadar, David Russell, D. Gareth Evans, Alan Jackson, and



International Journal of Advanced Research in Science, Communication and Technology (IJARSCT)

Volume 2, Issue 5, June 2022

- Julian C. Matthews, (2019) "Comparison of a Standard Resolution PET-CT Scanner With an HRRT Brain Scanner for Imaging Small Tumors Within the Head," IEEE Transactions on Radiation and Plasma Medical Sciences, vol. 3, no. 4.
- [3]. Challa M., Chinnaiyan R. (2020) Optimized Machine Learning Approach for the Prediction of Diabetes-Mellitus. In: Smys S., Tavares J., Balas V., Iliyasu A. (eds) Computational Vision and BioInspired Computing. ICCVBIC 2019. Advances in Intelligent Systems and Computing, vol 1108. Springer, Cham
- [4]. G. Sabarmathi and R. Chinnaiyan, "Big Data Analytics Framework for Opinion Mining of Patient Health Care Experience," 2020 Fourth International Conference on Computing Methodologies and Communication (ICCMC), Erode, India, 2020, pp. 352-357
- [5]. G. Sabarmathi and R. Chinnaiyan, "Investigations on big data features research challenges and applications," 2017 International Conference on Intelligent Computing and Control Systems (ICICCS), Madurai, 2017, pp. 782-786
- [6]. G. Sabarmathi and R. Chinnaiyan, "Reliable Machine Learning Approach to Predict Patient Satisfaction for Optimal Decision Making and Quality Health Care," 2019 International Conference on Communication and Electronics Systems (ICCES), Coimbatore, India, 2019, pp. 1489-1493