

International Journal of Advanced Research in Science, Communication and Technology (IJARSCT)

Volume 2, Issue 1, June 2022

A Review: Remdesivir and Covid-19

S M Devraye

Department of Chemistry Late Ramesh Warpudkar ACS College Sonpeth Dist. Parbhani (MS) smdevraye@gmail.com

Abstract: Remdesivir was recently approved by the Food and Drug Administration for the treatment of hospitalized patients with coronavirus disease 2019 (COVID-19). It is the prodrug of an adenosine analogue that inhibits viral replication of several RNA virus families. In this review, we have explained the structure of the coronavirus. Further it showed promising results in terms of clinical improvement, shortening the recovery time, mortality rate, and the duration of oxygen need and several studies showed positive results of Remdesivir against the new variants. Here, we provide an overview of Remdesivir, mode of action, and the current studies exploring its clinical effectiveness.

Keywords: Remdesivir, COVID-19, Corona, Virus, Drug, Efficacy, SARS-CoV-2.

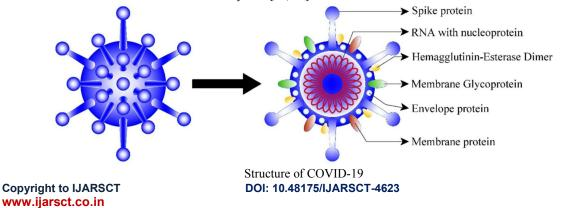
I. INTRODUCTION

SARS-CoV-2 is severe acute respiratory syndrome Coronavirus-2 which causes COVID-19 disease. This firstly found in Wuhan, China in December 2019 and in the whole world [1-5]. The virus spread in whole world World and all Countries threaten by a medical emergency. In India also it spread around the March 2020 due to this The Government of India declare countrywide lockdown. Due to the lockdown every person affected and number of deaths are occurred. The aged person and the patient having heart diseses, asthama, and other serious diseases are comes under high risk. Due to this new virus workers and doctors cant gives the proper treatment to the infected person. The only way to avoid infection from Corona is to avoid contact of person to person so that wearing mask, regular hand wash, avoiding gathering of peoples and lastly the lockdown. All these steps taken by the government and researchers engaged in the finding of solution of this World wide problem. In the course of time researchers successful to made vaccine for corona virus. During this pandemic WHO suggest the use of Remdesivir against the corona virus treatment.

The corona virus transfer via respiratory aerosol and droplets by direct or indirect contacts [6-7]. Transmission of disease occurs through infected person and from asymptomatic peoples [6 & 8]. The process of synthesis and development of medicine, vaccine for treatment in COVID-19 is very lengthy and time consuming process. So that patients showing miner symptoms they cure without hospitalization but those who having major symptoms they hospitalized and they treated on the basis of their symptoms [1, 3, 9-16].

II. CORONA VIRUS (COV) STRUCTURE

The homogeneous spike proten structure of corona virus composed of 1300 amino acids which interact with host cells [17-18]. Corona virus enters through the epithelial cell membrane [18-19] the epithelial cells have angiotensin-converting enzyme-2 (ACE-2), which is the aim of virus. The detection of ACE-2 by the S- protein of the virus permits the invasion of the coronavirus into the human circulation system [18, 20].





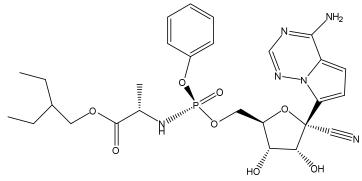
International Journal of Advanced Research in Science, Communication and Technology (IJARSCT)

Volume 2, Issue 1, June 2022

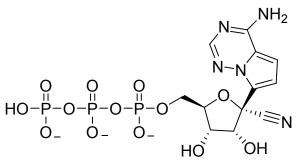
Single-strand RNA having 22–26 kilo bases viruses such as the virus family produce the virus genomes over the host cells. When corona virus comes near ribosome of the epithelial cells or host cells, it utilizes the ribosome of the host cell to replicate poly-proteins which arise in the epithelial cells [18, 21, 22]. Proteinase (3CL-pro) and papain-like protease (PL-pro) these two enzymes exhibited by corona virus whose be involved in cleaving the poly-proteins into smaller products used for replicating new viruses. RNA-dependent RNA polymerase (RdRp), which exhibited by the corona virus whose synthesize the complementary RNA strand using the virus RNA [23]. Corona virus stay at intracellular membrane of endoplasmic reticulum golgi intermediate compartment (ERGIC) after infection [24]. RNA dependent RNA polymerase (RdRp) responsible for corona virus replication [25]. which is the most probable target of the investigational nucleotide analogue Remdesivir [18, 26].

III. MODE OF ACTION

The inhibition of RNA polymerase can be done with the help of Remdesivir which acts as a prodrug. Remdesivir also shows wide activity against viruses Ebola virus, corona virus etc [1, 3, 27-32].



Chemical structures of Remdesivir



Chemical structures of Nucleoside Tri-Phosphate a viral inhibitor

The exact mechanism of Remdesivir about corona virus is not clear. Remdesivir generate pharmacologically active nucleoside triphosphate (NTP) that acts as an alternative substrate for RNA-chain terminator. The NTP can inhibit corona virus by incorporating active triphosphates into viral RNA. Additionally, there is a high genetic barrier to achieve resistance of corona virus to Remdesivir, which suggests that Remdesivir can maintain the effectiveness of corona virus therapies [27, 33-34]. Remdesivir shows significant activity against COVID-19 in vitro [3, 35-36]. Due to highly transmissibility of corona virus it spread among the world and WHO declared the World wide Health emergency in March 2020 [6, 37, 38]. The effective treatment agaist the COVID-19 nowever a hard task to the world. For the same an antiviral drug Remdesivir shows significant activity against COVID-19 [3, 38, 39]. In 2020 United State Food and Drug Administration advised the use of Remdesivir against the COVID-19 [38, 40].



International Journal of Advanced Research in Science, Communication and Technology (IJARSCT)

Volume 2, Issue 1, June 2022

IV. THE EFFICACY OF REMDESIVIR AGAINST SARS-CoV-2

The efficacy of Remdesivir against SARS-CoV-2 and associated corona viruses can be studied in vitro with help of animal models. Remdesivir for prophylaxis treated on mice with SARS-CoV infection which shows decrease of the viral infection in lungs and improvement of the respiratory function [30]. In 2020, Antiviral efficacy of Remdesivir against SARS-CoV-2 in infected Vero E6 cells. Which indicate that IC50 and IC90 values of Remdesivir against SARS-CoV-2 were 770 nM and 1760 nM, respectively (cytotoxic concentration >100 mM). From this it is clear that Remdesivir is effective agent against SARS-CoV-2 infection in vitro [32]. Due to mutation in the corona virus, the new variant SAR-CoV-2 it is important to know the efficacy of Remdesivir against it [41-42]. The viral spikes and RdRp are target sites of this new variant for Remdesivir. As time the corona virus muted and the mutation of Remdesivir binding residue in nsp12 was reported. This shows that there is absence of Remdesivir resistant mutation [43]. The resistant is highly conserved and no change was reported in both varients [42]. Many studies shows that significant efficacy of Remdesivir against SARS-CoV-2, B.1.351 variant and B.1.1.7 variant in intestinal epithelial Caco-2 cells and Calu-3 human lung epithelial cells [44-45]. Although several studies shows different perspectives like the absence of a statistical clinical significant in improvement within the time [46]. Remdesivir treatment not showing significant improvement and not shorten the hospitalization time [47]. Study carried by WHO shows COVID-19 patient recover shortly and have no mortality effect [48-49]. Due to poor efficacy in the rate of overall mortality against Remdesivir [50]. Although the Asian population have very poor outcome from the Remdesivir [51]. Recently it is shown that 50% of inhibitory concentration indicates exposure of Omicron to anti-vival drugs Remdesivir [52]. But due to positive role the use of Remdesivir according to WHO guidlines still used in early stages of covid-19 [53-55].

V. DISCUSSION

Remdesivir seems to be the most promising anti-viral currently available for the treatment of moderate to severe COVID-19 pneumonia based on preclinical and clinical data and represents the only treatment approved by the FDA for COVID-19 [6, 18, 33, 59]. The management in controlling a pandemic like COVID-19 must have availability of therapeutic strength. The efficacy of Remdesivir against corona virus shown in this pandemic but its need improvement [1]. As the clear data about promising drug for COVID-19 is limited however the studies ongoing on Remdesivir for COVID-19 gives some evidences the first systematic review and meta-analysis to provide evidence on the efficacy and safety of Remdesivir in COVID-19 [38]. For severely ill patient of COVID-19 which treated with Remdesivir not enough data about efficacy of Remdesivir. The data available shows need much improvement in cases which have oxygen support status observed in 68% and mortality was 13% [3]. There is need to further research on the effect of remdesivir for short and long term courses. Also need for assessing the other antiviral drugs [6, 33]. Remdesivir might useful in the COVID-19 treatment which decrease mortality and reduce period of hospitalization of Covid-19 [18, 38]. While some studies shows Remdesivir reduces the time to recovery by 31%, which is a relatively modest but clearly therapeutic effect [58]. According to clinical trials Remdesivir has not much significant against the COVID-19 while on other side the recovery time for patients oxygen need status, mortality rate, a positive effect against new variants including B.1.17 and B.1.351 according to several studies [41]. Remdesivir shows potential efficacy against moderate COVID-19 patients and compared with the care they shows clinical benefits within the five days [56]. The patients undergoing Remdesivir therapy suffer from hepatotoxicity and renal damage [57]. Immunomodulators are crucial to assess which clearly benefits from Remdesivir [60].

VI. CONCLUSION

Nucleotide analog prodrug is Remdesivir which inhibits SARS-CoV-2 RdRp. It show significant viral activity against COVID-19 in vitro and vivo. Now a days it is used as an emergency drug for COVID-19 and shows significant clinical results [59, 61]. It need for taking significant effort towards the development of suitable therapeutic agents for this infection, a new vaccine or various therapeutics. Remdesivir as such represents one of the more promising alternatives for COVID-19 therapy [62]. In the future, studies will be necessary for the interactions of antiviral therapy with other therapies that are being investigated for COVID-19. The use of non-steroidal anti-inflammatory drugs (NSAIDs) in the treatment of COVID-19 patients are not available [63]. However in the pandemic of COVID-19 Remdesivir used as a prominent drug but recently WHO advised to health experts to stop use of Remdesivir in the treatment of COVID-19.

Copyright to IJARSCT www.ijarsct.co.in



International Journal of Advanced Research in Science, Communication and Technology (IJARSCT)

Volume 2, Issue 1, June 2022

Researchers work on discovery and development of a prominent drug especially for COVID-19 continuously. Although now effective vaccines against the COVID-19 are available.

REFERENCES

- [1]. Seyed Mohammad Reza Hashemian et.al. A Review on Remdesivir: A Possible Promising Agent for the Treatment of COVID-19 Drug Design, Development and Therapy 2020:14 3215–3222.
- [2]. Cao YC, Deng QX, Dai SX. Remdesivir for severe acute respiratory syndrome coronavirus 2 causing COVID-19: an evaluation of the evidence. Travel Med Infect Dis. 2020;35:101647. doi:10.1016/j. tmaid.2020.101647
- [3]. J. Grein, N. Ohmagari et.al. Compassionate Use of Remdesivir for Patients with Severe Covid-19 N Engl J Med 2020;382:2327-36.DOI: 10.1056/NEJMoa2007016
- [4]. Cucinotta D, Vanelli M. WHO declares COVID-19 a pandemic. Acta Biomed 2020; 91: 157-60.
- [5]. Spinelli A, Pellino G. COVID-19 pandemic: perspectives on an unfolding crisis. Br J Surg 2020 March 19
- [6]. Muneerah M. Aleissa et.al. New Perspectives on Antimicrobial Agents: Remdesivir Treatment for COVID-19 Antimicrobial Agents and Chemotherapy, January 2021 Volume 65 Issue 1 e01814-20
- [7]. Meyerowitz EA, Richterman A, Gandhi RT, Sax PE. Transmission of SARS-CoV-2: a review of viral, host, and environmental factors. 2020 Ann Intern Med https://doi.org/10.7326/m20-5008.
- [8]. Wang J, Du G. 2020. COVID-19 may transmit through aerosol. Ir J Med Sci 189:1143–1144. https://doi.org/10.1007/s11845-020-02218-2.
- [9]. Liu W, Morse JS, Lalonde T, Xu S. Learning from the past: possible urgent prevention and treatment options for severe acute respiratory infections caused by 2019-nCoV. Chembiochem. 2020; 21(5):730–738. doi:10.1002/cbic.202000047
- [10]. Fauci AS, Lane HC, Redfield RR. Covid-19 navigating the uncharted. N Engl J Med 2020; 382: 1268-9.
- [11]. Mahase E, Kmietowicz Z. Covid-19: doctors are told not to perform CPR on patients in cardiac arrest. BMJ 2020; 368: m1282.
- [12]. Rodriguez-Morales AJ, Cardona- Ospina JA, Gutiérrez-Ocampo E, et al. Clinical, laboratory and imaging features of COVID-19: a systematic review and meta-analysis. 2020 March 13 Travel Med Infect Dis
- [13]. Weiss P, Murdoch DR. Clinical course and mortality risk of severe COVID-19. Lancet 2020; 395: 1014-5.
- [14]. Wu C, Chen X, Cai Y, et al. Risk factors associated with acute respiratory distress syndrome and death in patients with coronavirus disease 2019 pneumonia in Wuhan, China. 2020 March 13 ,JAMA Intern Med
- [15]. Onder G, Rezza G, Brusaferro S. Case-fatality rate and characteristics of patients dying in relation to COVID-19 in Italy. 2020 March 23 JAMA
- [16]. Poston JT, Patel BK, Davis AM. Management of critically ill adults with COVID-19. 2020 March 26 JAMA
- [17]. Elfiky, A. A. SARS-CoV-2 RNA dependent RNA polymerase (RdRp) targeting: An in silico perspective. Journal of Biomolecular Structure and Dynamics, 1–15. (2020). https://doi.org/10.1080/07391102.2020.1761882
- [18]. Mohamed A. Hendaus Remdesivir in the treatment of coronavirus disease 2019 (COVID-19): a simplified summary. 2021, Journal of Biomolecular Structure and Dynamics, 39:10, 3787-3792, DOI: 10.1080/07391102.2020.1767691
- [19]. Boopathi, S., Poma, A. B., & Kolandaivel, P. Novel 2019 coronavirus structure, mechanism of action, antiviral drug promises and rule out against its treatment. 2020. Journal of Biomolecular Structure and Dynamics, 1–14. https://doi.org/10.1080/07391102.2020.1758788
- [20]. Belouzard, S., Chu, V. C., & Whittaker, G. R. Activation of the SARS coronavirus spike protein via sequential proteolytic cleavage at two distinct sites. 2009. Proceedings of the National Academy of Sciences of the United States of America, 106(14), 5871–5876. https://doi.org/10.1073/ pnas.0809524106
- [21]. Hoffmann, M., Kleine-Weber, H., Kr€uger, N., M€uller, M., Drosten, C., & P€ohlmann, S. The novel coronavirus 2019 (2019-nCoV) uses the SARS-coronavirus receptor ACE2 and the cellular protease TMPRSS2 for entry into target cells. BioRxiv, 2020.1–23. https://doi.org/10.1101/2020.01.31.929042
- [22]. Wahedi, H. M., Ahmad, S., & Abbasi, S. W. (2020). Stilbene-based natural compounds as promising drug candidates against COVID-19. Journal of Biomolecular Structure and Dynamics, 2020. 1–16.



International Journal of Advanced Research in Science, Communication and Technology (IJARSCT)

Volume 2, Issue 1, June 2022

https://doi.org/10.1080/07391102.2020.1762743

- [23]. Wrapp, D., Wang, N., Corbett, K. S., Goldsmith, J. A., Hsieh, C.-L., Abiona, O., Graham, B. S., & McLellan, J. S. Cryo-EM structure of the 2019-nCoV spike in the prefusion conformation. Science (New York, N.Y.)2020, 367(6483), 1260–1263. https://doi.org/10.1126/science.abb2507
- [24]. Gupta, M. K., Vemula, S., Donde, R., Gouda, G., Behera, L., & Vadde, R. In-silico approaches to detect inhibitors of the human severe acute respiratory syndrome coronavirus envelope protein ion channel. Journal of Bio-molecular Structure and Dynamics,2020. 1–11. https://doi.org/ 10.1080/07391102.2020.1751300
- [25]. Elfiky, A. A., & Azzam, E. B. Novel guanosine derivatives against MERS CoV polymerase: An in silico perspective. Journal of Bio-molecular Structure and Dynamics, 2020.1–9. https://doi.org/10.1080/07391102.2020.1758789
- [26]. Agostini, M. L., Andres, E. L., Sims, A. C., Graham, R. L., Sheahan, T. P., Lu, X., Smith, E. C., Case, J. B., Feng, J. Y., Jordan, R., Ray, A. S., Cihlar, T., Siege, I D., Mackman, R. L., Clarke, M. O., Baric, R. S., & Denison, M. R. Coronavirus susceptibility to the antiviral remdesivir (GS-5734) is mediated by the viral polymerase and the proofreading exoribonucleasem Bio, 2018. 9(2), 1–15. https://doi.org/10.1128/mBio.00221-18
- [27]. Warren TK, Jordan R, Lo MK, et al. Therapeutic efficacy of the small molecule GS-5734 against Ebola virus in rhesus monkeys. Nature. 2016;531(7594):381–385. doi:10.1038/nature17180
- [28]. Siegel D, Hui HC, Doerffler E, et al. Discovery and synthesis of a phosphoramidate prodrug of a Pyrrolo[2,1f][triazin-4-amino] adenine C-nucleoside (GS-5734) for the treatment of Ebola and emerging viruses. J Med Chem. 2017; 60(5):1648–1661. doi:10.1021/acs. jmedchem.6b01594
- [29]. de Wit E, Feldmann F, Cronin J, et al. Prophylactic and therapeutic remdesivir (GS-5734) treatment in the rhesus macaque model of MERS-CoV infection. Proc Natl Acad Sci U S A 2020; 117: 6771-6.
- [30]. Sheahan TP, Sims AC, Graham RL, et al. Broad-spectrum antiviral GS-5734 inhibits both epidemic and zoonotic coronaviruses. Sci Transl Med 2017; 9(396): eaal3653.
- [31]. Sheahan TP, Sims AC, Leist SR, et al. Comparative therapeutic efficacy of remdesivir and combination lopinavir, ritonavir, and interferon beta against MERS-CoV. Nat Commun 2020; 11: 222.
- [32]. Wang M, Cao R, Zhang L, et al. Remdesivir and chloroquine effectively inhibit the recently emerged novel coronavirus (2019-nCoV) in vitro. Cell Res 2020; 30: 269-71
- [33]. Ziyi Li et.al. Rapid review for the anti-coronavirus effect of remdesivir Drug Discoveries & Therapeutics. 2020; 14(2):73-76.
- [34]. Svarovskaia ES, Gane E, Dvory-Sobol H, Martin R, Doehle B, Hedskog C, Jacobson IM, Nelson DR, Lawitz E, Brainard DM, McHutchison JG, Miller MD, Mo H. L159F and V321A sofosbuvir-associated hepatitis C virus NS5B substitutions. J Infect Dis. 2016; 213:1240-1247
- [35]. Mulangu S, Dodd LE, Davey RT Jr, et al. A randomized, controlled trial of Ebola virus disease therapeutics. N Engl J Med 2019; 381: 2293-303.
- [36]. European Medicines Agency. Summary on compassionate use: Remdesivir Gilead. April 3, 2020 (https://www .ema .europa .eu/ en/ documents/ other/ summary -compassionate -use -remdesivir-gilead_en .pdf).
- [37]. World Health Organization.. WHO coronavirus Disease (COVID-19) dashboard. 2020. https://covid19.who.int/. Accessed 29 October 2020
- [38]. Vikas Bansal. Mortality Benefit of Remdesivir in COVID-19: A Systematic Review and Meta-Analysis. Frontiers in Medicine 2 January 2021 | Volume 7 | Article 606429
- [39]. McCreary EK, Pogue JM. Coronavirus disease 2019 treatment: a review of early and emerging options. Open Forum Infect Dis. 2020 7:ofaa105. doi: 10.1093/ofid/ofaa105
- [40]. FDA. Fact Sheet for Health Care Providers Emergency Use Authorization (EUA) of Remdesivir (GS-5734TM). 2020.
- [41]. Huda R. Taha et.al Remdesivir: A Closer Look at Its Effect in COVID-19 Pandemic" Pharmacology 2021;106:462-468
- [42]. Martin R, Li J, Parvangada A, Perry J, Cihlar T, Mo H, et al. Genetic conservation of SARSCoV-2 RNA replication complex in globally circulating isolates and recently emerged variants from humans and minks



International Journal of Advanced Research in Science, Communication and Technology (IJARSCT)

Volume 2, Issue 1, June 2022

suggests minimal pre-existing resistance to remdesivir. Antiviral Res. 2021; 188: 105033.

- [43]. Showers WM, Leach SM, Kechris K, Strong M. Analysis of SARS-CoV-2 mutations over time reveals increasing prevalence of variants in the spike protein and RNA-dependent RNA polymerase. bioRxiv. 2021 Mar 5. Epub ahead of print.
- [44]. Reuschl AK, Thorne L, Zuliani Alvarez L, Bouhaddou M, Obernier K, Soucheray M, et.al. Host-directed therapies against early-lineage SARS-CoV-2 retain efficacy against B.1.1.7 variant. bioRxiv. 2021 Jan 24. Epub ahead of print.
- [45]. Lee J, Lee J, Kim HJ, Ko M, Jee Y, Kim S. TMPRSS2 and RNA-dependent RNA polymerase are effective targets of therapeutic intervention for treatment of COVID-19 caused by SARS-CoV-2 variants (B.1.1.7 and B.1.351). bioRxiv. 2021 Apr 8. Epub ahead of print
- [46]. Wang Y, Zhang D, Du G, et al. Remdesivir in adults with severe COVID-19: a randomised, double-blind, placebo-controlled, multicentre trial. Lancet. 2020;395(10236):1569-1578.
- [47]. Ohl ME, Miller DR, Lund BC, et al. Association of Remdesivir Treatment With Survival and Length of Hospital Stay Among US Veterans Hospitalized With COVID-19. JAMA Network Open.2021;4(7):e2114741
- [48]. Dyer O. Covid-19: Remdesivir has little or no impact on survival, WHO trial shows. BMJ. 2020;371:m4057.
- [49]. Singh S, Khera D, Chugh A, Khera PS, Chugh VK. Efficacy and safety of remdesivir in COVID-19 caused by SARS-CoV-2: a systematic review and meta-analysis. BMJ Open. 2021;11(6):e048416.
- [50]. Siemieniuk RA, Bartoszko JJ, Ge L, et al. Drug treatments for covid-19: living systematic review and network meta-analysis.BMJ. 2020;370:m2980.
- [51]. Yang C-J, Wei Y-J, Chang H-L, et al. Remdesivir use in the coronavirus disease 2019 pandemic: A minireview. Journal of Microbiology, Immunology and Infection. 2020;54(1):27-36.
- [52]. Takashita E, Kinoshita N, Yamayoshi S, et al. Efficacy of Antibodies and Antiviral Drugs against Covid-19 Omicron Variant. N Engl J Med. 2022;386(10):995-998.
- [53]. Bansal V, Mahapure KS, Bhurwal A, et al. Mortality Benefit of Remdesivir in COVID-19: A Systematic Review and Meta-Analysis.Front Med (Lausanne). 2020;7:606429.
- [54]. Alegre-Del Rey EJ, Gil-Sierra MD, Alarcon de la Lastra-Romero C, Sanchez-Hidalgo M. Remdesivir and mortality reduction in COVID-19 patients: a systematized subgroup analysis of clinical trials. Farm Hosp. 2021;45(1):28-31.
- [55]. Olender SA, Perez KK, Go AS, et al. Remdesivir for Severe COVID-19 versus a Cohort Receiving Standard of Care. Clin Infect Dis.2020.
- [56]. Erin K. McCreary. Efficacy of Remdesivir in COVID-19. JAMA September 15, 2020 Volume 324, Number 11
- [57]. Zeinab Mohseni Afshar et.al. Remdesivir: A critical review
- [58]. Malin JJ, Suárez I, Priesner V, Fätkenheuer G, Rybniker J. Remdesivir against COVID-19 and other viral diseases. Clin Microbiol Rev 2021. 34:e00162-20. https://doi.org/10.1128/CMR.00162-20.
- [59]. Andri Frediansyah, et al., Clinical Epidemiology and Global Health. https://doi.org/10.1016/j.cegh.2020.07.011
- [60]. Ashesha Mechineni, Hagar Kassab & Rajapriya Manickam. Remdesivir for treatment of COVID 19; review of the pharmacological properties, safety and clinical effectiveness, Expert Opinion on Drug Safety. 2021. DOI: 10.1080/14740338.2021.1962284
- [61]. Musa et al. Remdesivir for the Treatment of COVID-19. Western Journal of Emergency Medicine July 2020. Volume 21, no. 4
- [62]. Naser F. Al-Tannak et.a;. Review Remdesivir—Bringing Hope for COVID-19 Treatment. Sci. Pharm. 2020, 88, 29; doi:10.3390/scipharm88020029
- **[63].** Russell, B., Moss, C., George, G., Santaolalla, A., Cope, A., Papa, S., Van Hemelrijck, M. Associations between immune-suppressive and stimulating drugs and novel COVID-19—A systematic review of current evidence. E cancer medical science 2020, 1410, 22.