

Volume 2, Issue 1, June 2022

# Palm Vein Authentication System with Secure Bank Access System Using Deep Convolutional Neural Networks

Dr.J.Ganesh<sup>1</sup>, S. Abdullah Ansar<sup>2</sup>, P. Deepak<sup>3</sup>, K. Kural Anban<sup>4</sup> Assistant Professor, Department of Computer Science Engineering<sup>1</sup> Final Year Students, Department of Computer Science Engineering<sup>2,3,4</sup> Anjalai Ammal Mahalingam Engineering College, Kovilvenni, Tiruvarur, Tamil Nadu, India jaygan85@gmail.com,mohamedajmal782@gmail.com, dpakp860@gmail.com, kuralanban5@gmail.com

**Abstract**: Personal identification is a critical process that affects a large percentage of daily activities. The identification process can be used in the workplace, private zones, banks, and other places. Humans are a complex subject with numerous features that can be used to identify them, such as finger veins, iris, face, and so on. A personal identification system with a multi-model architecture is proposed in this paper. Personal finger vein biometric systems are widely used for automated authentication purposes today, and the proposed system combines them. Vascular biometrics, also known as vein recognition, is attracting a lot of attention because of its numerous security and convenience benefits. Vein patterns, on the other hand, usually contain more information than just those structural arrangements. This makes use of a vein feature. With a matching score level of 92.4 percent and FAR and FRR of 0 percent and 7.5 percent, respectively, the matcher for palm vein and Hamming Distance Matcher for iris provide higher accuracy of 92.4 percent. It was more secure than a framework that relied on a single personal feature for identification. The proposed biometric system is evaluated using a standardised palm-vein database, and the results show that incorporating textural features into the biometric process improves palm-vein authentication accuracy. As a result, the findings of our study can be applied to a wide range of situations.

Keywords: Palm-Vein, Personal Identification

#### I. INTRODUCTION

Identifying various components or extracting and analysing various features from an image is a critical function of computer vision that can be applied to any field. There are numerous applications for image classification, such as baggage scanning in airports, determining various diseases such as cancer or diabetes in medical science, or segregating different materials in an industry, to name a few. As a result, this is an area where a lot of research is being done. We used image processing in real-time images in this paper, and then used neural networks to classify the objects. We primarily concentrate on palm vein image classification, which is a biometric technique that is one of the most cutting-edge technologies available today. The terms biometric and metric are derived from the Greek words bio and metric, which mean life and measure, respectively. Biometrics is a method of identifying or authenticating people based on a variety of physical and behavioural patterns that are unique to each individual. Iris recognition, fingerprint recognition, face recognition, voice recognition, vein recognition, typing recognition, and so on are just a few examples. The blood vessel pattern of the person is taken into account in palm vein recognition. Palms have a more intricate pattern of vessels, are hairless, and are less prone to colour change, making them an ideal part to use for identification

[1]. Using your palms In this vein, we will be able to determine whether a person is alive or dead. Even for identical twins, it is one-of-a-kind, difficult to destroy, and difficult to imitate. It is also largely unaffected by epidermis issues. As a result, it's a good method for recognising humans

[2].Deoxygenated haemoglobin has an absorption wavelength of around 760nm. When compared to the Dorsal vein recognition system, the Palm vein recognition system is more accurate and robust

Copyright to IJARSCT www.ijarsct.co.in DOI: 10.48175/IJARSCT-4576



#### Volume 2, Issue 1, June 2022

[3]. Because of the complexity and uniqueness of palm vein patterns, the palm vein recognition system has a high level of accuracy.

#### **II. RESEARCH INSPIRATION**

#### WHY IS PALM VEIN TECHNOLOGY REQUIRED?

Palm prints are preferred over other methods such as fingerprints or iris because they are distinct and easy to capture with low-resolution devices. Iris input devices are costly, and the method is intrusive because people may be concerned about negative effects on their eyes. As a result, palm print is suitable for everyone, and it is also non-intrusive because it does not require any special equipment.any of the user's personal information Individual vein patterns are distinct and contain detailed characteristics that can be used to create an algorithm template. User acceptance is high because contactless authentication is hygienic and non-invasive.

Extremely difficult to counterfeit, allowing for a high level of security.

In comparison to face recognition, palm print is unaffected by age and accessories.

Palm print images are more detailed and only require low-resolution image capture.

When compared to fingerprint recognition, devices

In comparison to iris recognition, palmprint images can be captured without being intrusive, as people may be concerned about negative effects on their eyes, and they are also less expensive.

As a result, over the last decade, it has become an important and rapidly developing biometrics technology.

#### **III. LITERATURE REVIEW**

To remove the impulse noise in a fingerprint image, the traditional median filtering method uses a fixed filter window size method[23]. The traditional median filtering method will not completely filter out the impulse noise if the filtering window is small. If The fingerprint image may become blurred if the filtering window is too large. The paper proposes a method for fingerprint image enhancement processing and impulse noise removal based on an adaptive median filter to solve the problem.

Later, graphical password methodology was introduced to improve security and overcome the weaknesses of textual passwords, pins, or other simple password methodologies that were difficult to remember and vulnerable to external attacks[24]. There have been numerous graphical password schemes proposed over time, but the majority of them suffer from shoulder surfing and can be easily guessed, which is a significant issue. The technique proposed in this paper allows the user to keep the pattern lock's ease-of-use while reducing the risk of shoulder injury. Password guessing and surfing

It is then converted to Biometrics[15]. It has more benefits than existing biometrics. Forearm wrist veins, palm veins, finger veins, and anterior positions make up the hand vein. The dorsal palm vein features are extracted in the proposed work. The hand vein capturing system is used in the proposed system.

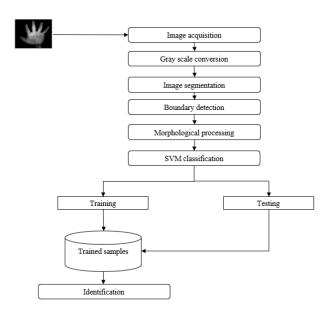
#### **IV. METHODOLOGY**

We will demonstrate the design and implementation of image classification using Deep Convolution Neural Networks in this paper. An charge-coupled device (CCD) preprocessor camera is used to create the database for Palm Vein Recognition. The (CCD) preprocessor camera captures the first image, which is then converted to RGB. Pre-processing is used to improve the quality of an image. The image is converted to grayscale during pre-processing, and various noise-reduction filters are applied before obtaining the image's histogram. The features are then extracted using the morphological process. Support Vector Machine is used to perform background subtraction and apply the extracted features to the neural network for classification (SVM). A relevant dataset is also available.

A relevant dataset is also provided for recognition training and testing. The system learns our script, and when it obtains an image, it compares the obtained image with the data learned by the network and recognises the object. The following is a flowchart for the Palm Vein Recognition System:



International Journal of Advanced Research in Science, Communication and Technology (IJARSCT)



#### Volume 2, Issue 1, June 2022

#### V. HARDWARE SETUP

In the design of a palm vein recognition system, the hardware setup is critical. To provide accurate images, we require perfect lighting. The real-time images are captured with a charge-coupled device (CCD) preprocessor camera. A CCD camera with near infrared is used to capture the vein images. The finger vein image is captured using NIR (near infrared) light in the illumination transaction method, which is the first basic step in FVR. The acquisition device consists of an NIR assembly part for finger placement, followed by a charge-coupled device (CCD) preprocessor camera for image capture. The image is added to the image input and the person is found.

#### VI. PROPOSED WORK

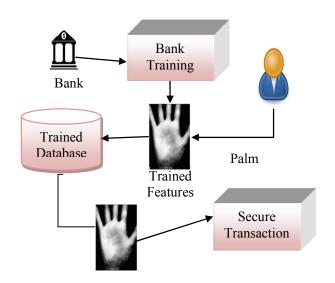
The redundant points in the acquired vein minutia images are removed. The removal of redundant points will improve matching reliability while also lowering computational complexity. The neighbourhood elimination technique is used to remove redundant information while keeping the effective source information for further processing. This technique is used on the palm vein's normalised point-set. Those points of palm vein that are within a radius of a certain radius are removed for each point. The spatial information is used to determine the neighbours of each specific point. The primary goal of this research is to examine the most up-to-date techniques for identifying finger veins. The SVM scans and classifies the veins of each individual. Algorithm of the (Support Vector Machine). The person can be easily identified thanks to the image processing system that has been installed. There are two levels to the system that can be added. The training and testing process has been completed. The images of the concerned person are first trained. The SVM algorithm is then used to classify and identify them.

The following is a diagram of the System Architecture



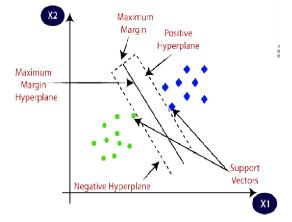
International Journal of Advanced Research in Science, Communication and Technology (IJARSCT)

#### Volume 2, Issue 1, June 2022



#### **Classification by SVM**

SVMs (also known as support vector networks) are supervised learning models that analyse data for classification and regression analysis. A set of training examples is presented, each of which is labelled as belonging to one of two categories. A non-probabilistic binary linear classifier, an SVM training algorithm creates a model that assigns new examples to one of two categories. The examples of the separate categories are divided by a clear gap that is as wide as possible in the implemented system, as the SVM model is a representation of the examples as points in space. New examples are then mapped into the same space and assigned to a category based on where they fall on the gap.



#### VIII. COMPARISON

Comparing Bioguard palm vein technology appears to have several advantages, including:

ACCURACY AND RELIABILITY – Vein patterns' uniqueness and complexity, combined with advanced authentication algorithms, ensure unsurpassed accuracy. Test in the field The results show extremely low FTE (failure to enrol) rates, recognition attempt duration less than iris recognition, and near-zero false rejection and false acceptance rates in the International Journal of Control and Automation Vol. 3, No. 1, March, 2010 32. Vein patterns are internal and not visible, making them nearly impossible to duplicate or forge. At the sensor level, images are converted into encrypted biometric templates, preventing the image from being misused.

**EFFORTLESS** – When hands are dirty, wet, or even wearing some types of latex gloves, hygienic, non-invasive "no touch" technology can be used.

Copyright to IJARSCT www.ijarsct.co.in



#### Volume 2, Issue 1, June 2022

**COST-EFFECTIVE** – Reasonably priced while avoiding the high costs of malpractice litigation, privacy violations, and other issues. At a reasonable price, it provides a high level of security.

**USABILITY** – The small form factor allows for more flexibility and ease of use in a variety of security applications. Palm vein technology can be used in a variety of banking scenarios, including:

1.ATMs

2. Customers who come in off the street

3. Branch security on the inside

4. Online banking

1. Unlike the advantages in [5], which state that the Hand Vein Verification System (HVVS) is accurate in low to medium security levels, these hand vein verifications are purely system-based, requiring more effort on the overall performance of the system.

2. The FAR(percent)(false acceptance rate) and FRR(percent)(false rejection rate) are checked with different threshold units in this system.



# IX. IMPLEMENTATION AND RESULTS





Copyright to IJARSCT www.ijarsct.co.in DOI: 10.48175/IJARSCT-4576



International Journal of Advanced Research in Science, Communication and Technology (IJARSCT)

Volume 2, Issue 1, June 2022





Vein Based Banking System Vein	Based Secure Ba	anking Acc	ess
letection	CLASSIFICATION		USER DETAILS
	Histogram	Name :	
	4177	Contact :	
	Scattering	Email :	
	914	Linai .	
and a second	SVM	Address :	
	94	Acc No :	
SVM		Password :	
			Register



Copyright to IJARSCT www.ijarsct.co.in





Fujitsu has confirmed that the FAR (false acceptance rate) is 0.00008 percent and the FRR (false rejection rate) is 0.01 percent, based on data from 140,000 palms (70,000 individuals), with the following condition: a person must hold the palm over the sensor for three scans during registration, and then only one final scan is allowed to confirm authentication.

In addition, the following information was used to verify the technology's accuracy: data from 5-year-old to 85-year-old people of various backgrounds based on population distribution statistics from the Ministry of Internal Affairs and Communications of Japan; data from foreigners in Japan based on the United Nations' world population distribution; data from Fujitsu employees' daily changes data from various human activities such as drinking, bathing, going outside, and waking up; and data from various human activities such as drinking, bathing, going outside, and waking up; and data from various human activities such as drinking, bathing, going outside, and waking up; and data from various human activities such as drinking, bathing, going outside, and econology is a contactless authentication method that is both hygienic and non-invasive, resulting in high user acceptance.

Because the technology measures haemoglobin flow through internal body veins, Fujitsu believes that a vein print is extremely difficult to forge and thus contributes to a high level of security. Palm vein technology can be used in a variety of situations.

#### X. CONCLUSION

Previously, ATM cards were used to make cash transactions. People usually get their money by inserting an ATM card. We're hearing more and more stories about hackers stealing people's money. These types of cyber-crimes have been on the rise in recent years, and they use infrared detecting technology to detect pin numbers and steal people's money. We devised a one-of-a-kind method to overcome this disadvantage. Palm vein detection is used for money transactions as well as depositing funds. There is no way for strangers to transact money unknowingly because each user has a unique palm vein. The system will choose this intersection spot, using the intersecting point as the mid-point. As a result, finger vein authentication using This new technique will provide a high level of security. The proposed reduced feature set method has high accuracy and better performance.

#### REFERENCES

- [1]. Lingxiao He, Haiqing Li, Qi Zhang and Zhenan Sun,"Dynamic Feature Matching for Partial Face Recognition", IEEE Transactions on Image Process, vol. 28, no. 2, pp. 791-802, 2019.
- [2]. Shanwen Zhang, Haoxiang Wang, Wenzhun Huang and Chuanlei Zhang," Combining Modified LBP and Weighted SRC for Palmprint Recognition", Signal Image and Video Processing, vol. 12, no. 6, pp. 1035-1042, 2018.
- [3]. Michal Matkowski, T. Chai, and A.Wai Kin Kong, "Palmprint Recognition in Uncontrolled and Uncooperative Environment", IEEE Transactions on Information Forensics and Security, vol. 15, pp. 1601-1615, 2020.
- [4]. Chenhap Lin and Kumar, Ajay, "Contactless and partial 3D fingerprint recognition using multi-view deep representation", Pattern Recognition, vol. 83, pp. 314-327, 2018.
- [5]. P.R. Nalla, A. Kumar, "Toward More Accurate Iris Recognition Using Cross-Spectral Matching." IEEE Trans. Image Process., vol. 26, no. 1, pp. 208-221, 2017.
- [6]. D. G. Lowe, "Distinctive image features from scale-invariant keypoints," International Journal of Computer Vision., vol. 60, pp. 91-110, 2004.
- [7]. E. C. Lee, H. C. Lee, and K. R. Park, "Finger vein recognition using minutia-based alignment and local binary pattern-based feature extraction," International Journal of Imaging Systems and Technology., vol. 19, no. 3, pp.179-186, 2009.



International Journal of Advanced Research in Science, Communication and Technology (IJARSCT)

#### Volume 2, Issue 1, June 2022

- [8]. H. Wang, L. Tao, and X. Hu, "Novel algorithm for hand vein recognition based on retinex method and sift feature analysis," Electrical Power Systems & Computers., vol. 99, pp. 559-566, 2011.
- [9]. Haiying Liu, Lu Yang, Guoping Yang, Yilong Yin," Discriminative Binary Descriptor for Finger Vein Recognition", IEEE Access, vol. 6, pp. 5795-5804, 2018.
- [10]. Jun Wang, Guoqing Wang, Mei Zhou. "Bimodal Vein Data Mining via Cross-Selective-Domain Knowledge Transfer". IEEE Transactions on Information Forensics and Security, vol. 13, no. 3, pp. 733-744, MAR 2018.
- [11]. Yuxun Fang, Qiuxia Wu, Wenxiong Kang, "A novel finger vein verification system based om two-stream convolutional network learning", Neurocomputing, vol. 290, pp. 100-107, 2018.
- [12]. Jun Wang, Guoqing Wang\*, "Hand-dorsa vein recognition with structure growing guided CNN", OPTIK, vol. 149, pp. 469-477, 2017.
- [13]. Bin-Bin Gao, Xiu-Shen Wei, Jianxin Wu, Weiyao Lin," Deep spatial Pyramid: The Devil is Once Again in the Details", arXiv: 1504.05277V2, 2015.
- [14]. Lingqiao Liu, Chunhua Shen and Anton van den Hengel, "CrossConvolutional-Layer Pooling for Image Recognition", IEEE Transactions on Pattern Analysis and Machine Intelligence, vol. 39, no. 11, pp. 2305-2313, NOVEMBER 2017.
- [15]. Xiu-Shen Wei, Jian-Hao Luo, and Jianxin Wu, "Selective Convolutional Descriptor Aggregation for Fine-Grained Image Retrieval", IEEE Transactions on Image Processing, vol. 26, no. 6, pp. 2868-2881, 2017.
- [16]. N. Miura, A. Nagasaka, and T. Miyatake, "Extraction of fifinger-vein patterns using maximum curvature points in image profifiles," IEICE Trans. Inf. Syst., vol. E90-D, no. 8, pp. 1185–1194, 2007.
- [17]. J. H. Choi, W. Song, T. Kim, S.-R. Lee, and H. C. Kim, "Finger vein extraction using gradient normalization and principal curvature," Proc. SPIE, vol. 7251, Feb. 2009, Art. no. 725111.
- [18]. Yang J, Shi Y, Jia G. "Finger-vein Image Matching Based on Adaptive Curve Transformation". Pattern Recognition, vol. 66, pp. 34-43, 2017.
- [19]. Fawad Ahmad, Lee-Ming Cheng, Asif Khan, "Lightweight and PrivacyPreserving Template Generation for Palm-Vein-based Human Recognition", IEEE Transactions on Information Forensics and Security, vol. 15, pp. 184-194, 2020.
- [20]. P. MacGregor and R. Welford, "Imaging for security and personnel identification," Adv. Image., vol. 6, no. 7, pp. 52–56, 1991.
- [21]. K. Wang, Y. Yuan, Z. Zhang, and D. Zhuang, "Hand vein recognition based onmulti-supplemental features of multi-classifier fusion decision," in Proc. Int. Conf. Mechatronics Autom., Luoyang, China, 2006, pp. 1790-1795.
- [22]. Lu Yang, Gongping Yang, Xiaoming Xi, Xianjing Meng, Chunyun Zhang and Yilong Yin, "Tri-Branch Structure Assisted Finger Vein Recognition", IEEE Access vol. 5, pp. 21020-21028, 2017.