

#### International Journal of Advanced Research in Science, Communication and Technology

International Open-Access, Double-Blind, Peer-Reviewed, Refereed, Multidisciplinary Online Journal

Impact Factor: 7.67

Volume 5, Issue 2, April 2025

# **Big Data Analytics for Competitive Advantage**

Prof. Tushar Pradhan, Shristi Pandey, Ajjapally Bhasker Reddy

Parul Institute of Engineering & Technology, Parul University, Vadodara, Gujarat, India

Abstract: Big Data Analytics (BDA) has emerged as a critical tool for businesses seeking to gain a competitive advantage in an increasingly data-driven world. This research explores the role of BDA in enhancing business decision-making, optimizing operations, and improving customer insights. The study is based on primary data collected from respondents through a structured survey, analyzing their awareness, perceptions, and insights on BDA experience improved efficiency, better strategic decision making, and enhanced market positioning. However, challenges such as data privacy concerns, integration complexities, and lack of skilled professionals hinder widespread adoption. The study highlights the growing relevance of BDA in shaping business strategies and provides recommendations for organizations to maximize its benefits. Future research can explore industry-specific BDA applications and emerging trends in artificial intelligence and machine learning integration.

**Keywords:** Big Data Analytics, Competitive Advantage, Business Strategy, Data-Driven Decision Making, Industry Adoption

#### I. INTRODUCTION

In the modern digital economy, data has emerged as one of the most valuable assets for businesses seeking to gain a competitive edge. The rapid advancements in technology and the proliferation of digital platforms have led to an explosion of data, often referred to as Big Data. Big Data Analytics (BDA) enables organizations to process, analyze, and extract meaningful insights from vast amount of structured and unstructured data. By leveraging BDA, businesses can enhance their decision-decision processes, optimize operations, improve customer experiences, and drive innovation. Companies like Amazon, Netflix, and Google have successfully utilized BDA to personalize customer interactions, forecast demand, and streamline supply chains, demonstrating the transformative potential of data-driven strategies.

The ability to harness big data provides firms with a competitive advantage by allowing them to anticipate market trends, optimize pricing strategies, and enhance risk management. In industries such as finance, healthcare, retail, and manufacturing, BDA is revolutionizing traditional business models by enabling predictive analysis, automation, and real-time decision-making. However, despite its benefits, the adoption of BDA presents several challenges, including data privacy concerns, high implementation costs, integration complexities, and a shortage of skilled professionals. Organization must navigate these obstacles to fully capitalize on the advantages that BDA offers.

Understanding how businesses are adopting and utilizing Big Data Analytics is the primary focus of this study. This research aims to assess the awareness, perceptions, and attitudes of professionals regarding BDA and its role in competitive advantage. The study will evaluate how businesses integrate BDA into their strategic framework, the key areas where it provides the most value, and the challenges faced during implementation. Additionally, it seeks to identify industry-specific trends that impact the effectiveness of BDA in driving business success. The findings will contribute to the growing body of knowledge in the field and provide practical insights for organization, business leaders, and policymakers looking to enhance their competitive positioning through data-driven decision-making.

## **Background of the Study:**

Big Data Analytics (BDA) is a crucial tool for companies looking to gain a competitive edge because of the explosion of data caused by the quick development of digital technology. Organizations may improve customer experiences, optimize processes, and make better decisions by analyzing large amounts of organized and unstructured data. BDA is being used more and more by sectors like manufacturing, retail, healthcare, and finance to forecast market trends,

DOI: 10.48175/568

Copyright to IJARSCT www.ijarsct.co.in







#### International Journal of Advanced Research in Science, Communication and Technology

International Open-Access, Double-Blind, Peer-Reviewed, Refereed, Multidisciplinary Online Journal

Impact Factor: 7.67

#### Volume 5, Issue 2, April 2025

optimize supply chains, and spur innovation. BDA has been effectively used by industry titans like Google, Netflix, and Amazon to transform corporate performance.

However, there are drawbacks to using BDA, including expensive implementation costs, issues with data protection, complicated integration, and a lack of qualified personnel. These obstacles hinder many organizations' capacity to properly employ BDA, especially in developing markets like India. By identifying important market trends and obstacles, this study seeks to evaluate the awareness, uptake, and effect of BDA on competitive advantage. It aims to offer useful insights for businesses wishing to improve their data-driven initiatives through primary data analysis. The results will help firms use analytics for long-term performance and add to the expanding body of knowledge on BDA.

#### **Problem Statement**

Due to high implementation costs, data privacy issues, integration difficulties, and a shortage of qualified specialists, many firms are unable to fully utilize the promise of Big Data Analytics (BDA), despite its increasing acceptance. Despite the fact that BDA has been shown to improve consumer insights, operational efficiency, and decision-making, its adoption is still uneven across sectors. Businesses frequently struggle to match BDA with their strategic objectives, which reduces its ability to give them a competitive edge. The purpose of this study is to determine the main obstacles and possibilities in the implementation of BDA and evaluate how it might assist companies in gaining a long-term competitive advantage.

#### Research Objective

- To analyze the role of Big Data Analytics (BDA) in achieving competitive advantage across different industries.
- To assess the level of awareness and adoption of BDA among businesses and professionals.
- To identify key areas where BDA contributes most to business success, such as decision-making, customer insights and operational efficiency.
- To examine the challenges and barriers businesses face in implementing BDA, including cost, data privacy, and technical integration.
- To provide recommendations for organizations on effectively leveraging BDA to enhance business performance and gain a competitive edge

#### II. LITERATURE REVIEW

Chen, Chiang, and Storey (2021) explore the role of Big Data Analytics (BDA) in modern business intelligence and decision-making. The study highlights how companies use advanced analytics to process vast datasets, leading to better forecasting improves efficiency, and competitive advantage. They conclude that organizations effectively integrate BDA into their strategies outperform competitors in adaptability and innovation.

**Wamba et al. (2017)** emphasize that BDA adoption leads to improved operational efficiency and customer insights. Their research, based on empirical data from multiple industries, reveals that businesses leveraging BDA experience higher profitability, faster decision-making, and enhanced customer relationship management. The study also highlights challenges such as data security, high costs, and the need for skilled personnel.

**McAfee and Brynjolfsson (2017)** discuss how data-driven decision-making is reshaping industries. Their research indicates that companies that invest in big data infrastructure and analytics capabilities outperform competitors in productivity and market responsiveness. The study suggests that BDA adoption is no longer optional but a necessity for sustaining competitive advantage.

**Gupta and George (2016)** explore the ways in which businesses develop their big data analytics skills to obtain a competitive advantage. They contend that analytics are used by data-driven businesses to improve risk management, streamline supply chains, and spot new market trends. According to their conclusions, companies need to invest in analytics skills and create a strong data culture.

Copyright to IJARSCT www.ijarsct.co.in







### International Journal of Advanced Research in Science, Communication and Technology

International Open-Access, Double-Blind, Peer-Reviewed, Refereed, Multidisciplinary Online Journal

Impact Factor: 7.67

Volume 5, Issue 2, April 2025

Davenport and Dyche (2013) emphasize how important real-time analytics are to contemporary companies. They contend that businesses may make better and quicker business decisions by utilizing BDA. The report emphasizes how real-time data gives businesses a first-mover advantage by enabling them to respond quickly to shifting market conditions.

Hofacker, Malthouse, and Sultan (2020) Examine how consumer involvement is improved by big data. According to their research, businesses may increase sales and brand loyalty by using data analytics to provide tailored recommendations, focused marketing efforts, and predictive customer insights.

Dubey el al. (2019) Talk about how supply chain management is affected by big data. According to their research, businesses who use predictive analytics see improvements in demand forecasting, shorter lead times, and lower expenses. The authors contend that building a robust and effective supply chain requires BDA.

Raghupathi and Raghupathi (2014) Look into the use of big data in healthcare. They discover that analytics aids medical facilities in bettering patient care, allocating resources efficiently, and forecasting disease outbreaks. According to their research, healthcare organizations that use BDA are more efficient and produce better health results.

LaValle et al. (2011) stress how crucial data-driven tactics are to contemporary businesses. According to their research, businesses who put analytics expenditures first see increases in customer retention and profitability.

Kakatkar and Spann (2019) Talk about how big data affects digital marketing. According to their research, companies may greatly increase the efficacy of their advertising and client interaction by utilizing sentiment analysis and real-time customer information.

Kiron and Shockley (2011) contend that businesses with robust data-driven cultures have a higher chance of thriving in cutthroat industries. According to their study, efficient use of big data requires investments in technology, personnel training, and leadership commitment.

Delen and Ram (2018) Examine how big data affects financial judgment. According to their research, financial institutions that use AI-driven insights and predictive analytics have better fraud detection, better client targeting, and fewer risks.

Lycett (2013) explains the difficulties associated with datafication in businesses. The study draws attention to issues with data security, privacy laws (such the GDPR), and morality. Although BDA has many advantages, the author contends that businesses also need to prioritize appropriate data governance.

**Akter and Wamba (2019)** Examine the ways in which big data improves e-commerce operations. According to their findings, online businesses can forecast market demand, customize client experiences, and optimize pricing strategies by utilizing BDA. The study comes to the conclusion that e-commerce will continue to be shaped by AI-driven analytics.

Wang, Kung and Byrd (2019) Examine how big data affects the production of value for businesses. According to their research, businesses that have good data management skills do better financially, are more innovative, and have a greater competitive edge.

# III. RESEARCH METHODOLOGY

Surveys: Conducted with professionals from various industries, capturing insights on the adoption, challenges, and impact of big data analytics in achieving competitive advantage. Respondents included business analysts, data scientists, IT managers, and strategic decision-makers.

Case Studies: Analyzing real-world implementations of big data analytics in companies like Amazon, Google and Walmart, highlighting how these organizations use predictive analytics, AI, and machine learning to optimize operations, enhance customer engagement, and improve market positioning.

Data Analysis: Statistical methods such as descriptive analysis, and correlation techniques were applied to assess trends, patterns, and relationships between big data adoption and competitive performance. Tools like Python, R, and Excel were used for analysis.







# International Journal of Advanced Research in Science, Communication and Technology

International Open-Access, Double-Blind, Peer-Reviewed, Refereed, Multidisciplinary Online Journal

Impact Factor: 7.67

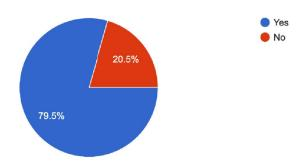
#### Volume 5, Issue 2, April 2025

#### IV. RESULTS AND DISCUSSION

#### 4.1 Public Awareness of Big Data Analytics

79.5% of the respondents reported awareness of Big Data Analytics

Have you heard of Big Data Analytics? 112 responses

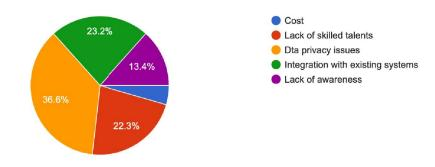


Awareness Level	Percentage
Yes	79.5%
No	20.5%

# 4.2 Biggest challenges in adopting Big Data Analytics in Businesses

36.6% of the respondent's reported "Data Privacy" is the biggest issue

What are the biggest challenges in adopting BDA in businesses? 112 responses



Biggest Challenge	Percentage
Cost	4.5%
Lack of skilled talents	22.3%
Data privacy issues	36.6%
Integration with existing systems	23.2%
Lack of awareness	13.4%









# International Journal of Advanced Research in Science, Communication and Technology

International Open-Access, Double-Blind, Peer-Reviewed, Refereed, Multidisciplinary Online Journal

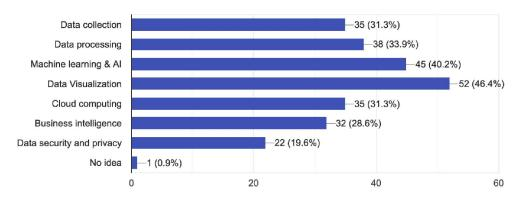
Impact Factor: 7.67

#### Volume 5, Issue 2, April 2025

# 4.3 Key Components of Big Data Analytics

Most respondent's (46.4%) reported that Data Visualisation is the key component of BDA

What do you think are the key components of Big Data Analytics? 112 responses

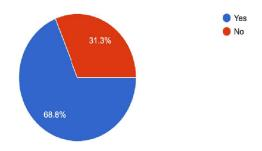


<b>Key Components</b>	Percentage
Data Collection	31.3%
Data Processing	33.9%
Machine Learning & AI	40.2%
Data Visualisation	46.4%
Cloud Computing	31.3%
Business Intelligence	28.6%
Data Security and Privacy	19.6%
No Idea	0.9%

# 4.4 The potential of Big Data Analytics across all industry sectors

68.8 % of respondent's affirm the relevance of Big Data Analytics across industries

Do you believe businesses in all industries can benefit from Big Data Analytics? 112 responses













# International Journal of Advanced Research in Science, Communication and Technology

Impact Factor: 7.67

International Open-Access, Double-Blind, Peer-Reviewed, Refereed, Multidisciplinary Online Journal

#### Volume 5, Issue 2, April 2025

Benefit from Big Data Analytics	Percentage
Yes	68.8%
No	31.3%

#### 4.5 Recommendations

- Address data privacy concerns through robust policies.
- Invest in skill development and talent acquisition.
- Strengthen awareness campaigns around Big Data Analytics.
- Focus on visual and actionable insights.
- Encourage adoptions by highlighting tangible benefits.

# 4.6 Conclusion and Future Scope

Big Data Analytics plays a key role in helping businesses gain a competitive edge by improving decision-making, efficiency, and customer understanding. The study shows the companies using big data effectively can adapt faster, innovate better, and perform more strategically. However, issues like data privacy and lack of expertise remain challenges. Future studies used in specific industries and explore its combination with AI and IoT. Research can also look at long-term effects and how companies can use data more ethically securely.





